eLandings IFQ halibut landing report with an IFQ overage

Getting Started

GO TO: HTTP://ELANDINGST.ALASKA.GOV/ELANDINGS/LOGIN

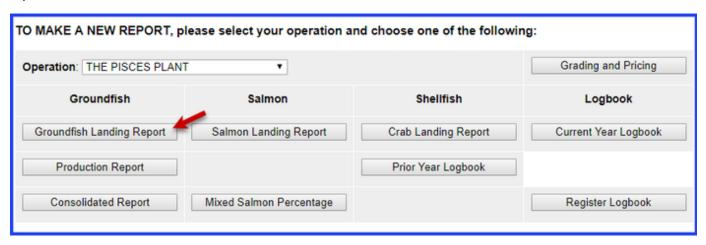
Enter the following user ID and password:

UserID	Password
DVARDEN	D_varden

Scenario

A longline vessel (ADF&G# 14326) is delivering 5,540 lbs of headed/gutted halibut with/ice and slime, to The Pisces Plant. One CFEC cardholder is making the delivery. The cardholder is also delivering 575 lbs of yelloweye rockfish and 253 lbs of lingcod. The reporter determines after they submit their IFQ report, 160 lbs of the headed/gutted halibut was actually an overage. All the catch was made in one stat area (375430).

Create a new landing report by logging in and choosing the operation called The Pisces Plant, then click on the Groundfish Landing Report button.

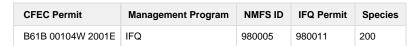


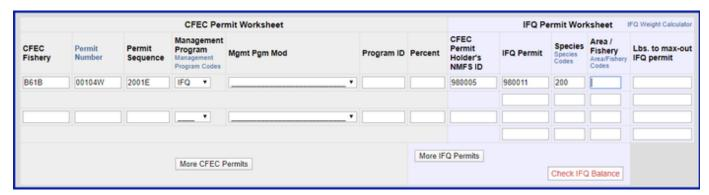
Enter the following vessel information:

ADF&G Vessel Number	ADF&G Gear Code	Crew Size	Number of Observers	Date Fishing Began	Days Fished	Date of Landing
14326	61	4	1	03/XX/2020	2	03/XX/2020

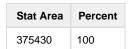


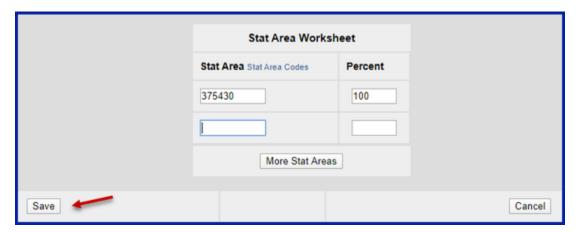
Enter the following permit information:





Enter the following stat area information:





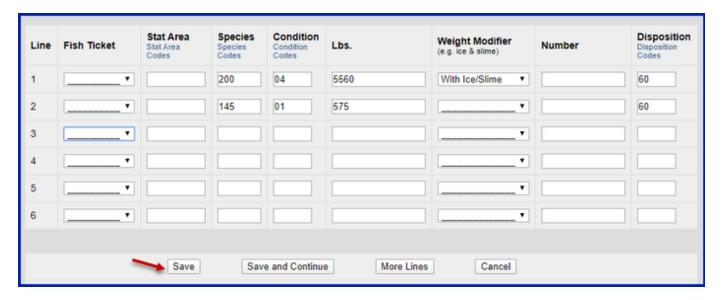
Locate the Add/Edit Itemized catch button and click on it.



Enter the catch information below and then click on the Save button.

• You can enter the fish ticket number while entering your catch or wait and Allocate Catch in the next step

Species	Condition	Lbs.	Weight Modifier	Disposition
200	04	5560	With Ice and Slime	60
145	01	575	n/a	60



Allocate catch to your permits by clicking on the Allocate Permits button.



Submit your initial report by clicking on the Submit Initial Report button.



you Submit the IFQ Report

Scroll down to the bottom of the screen and click on the Generate IFQ Report button to create your IFQ reports.



Click on the Submit IFQ Reports button to submit your IFQ report.

Report Number	Status	Transaction Number	Fish Ticket	NMFS ID	IFQ Permit	Species	Stat Area	Area	Condition	Ice/Slime	Sold Lbs.	Retained Lbs.
1			E20 262822	980005	980011	200 Halibut	375430	2C	04 Gutted	YES	5,560	
Edit IFQ		Submit IFQ Reports Check IFQ Balance										

You submit your IFQ reports and get a red-line.



- · Upon contacting NMFS Enforcement, you discover that 160 lbs of the headed/gutted halibut was an overage.
- · If you have another permit in the same area, you can have the overage pounds go on that permit.
- If not, you need to document the overage in the Itemized Catch section of the landing. Locate and click on the Add/Edit Itemized Catch button

Line	Fish Ticket	Stat Area	Species	Condition	Landed Lbs.	Num.	Disposition	Landed Lbs. with ice/slime deduction	Sold Condition	Prod Type	Size/Grade	Sold Lbs.	\$/lb.	Total Value
1	E20 262822		200 Halibut	04 Gutted	5,560 I/S		60 Sold	5,448.8	3				s	\$
2	E20 262822		145 Yelloweye rf	01 Whole	575		60 Sold						s	\$
Add/Edit Itemized Catch											t			

- You will need to add another line item to report the 140 lbs of halibut. Enter disposition code 62.
- Make sure you subtract 160 lbs from the amount of sold halibut (5560 160 = 5400 lbs of disposition code 60) to ensure the pounds are allocated appropriately.

Line	Fish Ticket	Stat Area Stat Area Codes	Species Species Codes	Condition Condition Codes	Lbs.	Weight Modifier (e.g. ice & slime)	Number	Disposition Disposition Codes
1	E20 262822 ▼		200	04	5,400	With Ice/Slime ▼		60
2	E20 262822 ▼		145	01	575			60
3	E20 262822 ▼		200	04	160	With Ice/Slime ▼		62
4								
5								
6								
	_	Save	Sav	e and Continue	More Lines	Cancel		

Since you've reported an overage, you'll need to qualify that overage by selecting a comment that documents what kind of overage it
was.

Click on the Add/Edit Comments button.

Line	Fish Ticket	Stat Area	Species	Condition	Landed Lbs.	Num.	Disposition	Landed Lbs. with ice/slime deduction	Sold Condition	Prod Type	Size/Grade	Sold Lbs.	\$/lb.	Total Value
1	E20 262822		200 Halibut	04 Gutted	5,400 I/S		60 Sold	5,29	2				s	s
2	E20 262822		145 Yelloweye rf	01 Whole	575		60 Sold						S	\$
3	E20 262822		200 Halibut	04 Gutted	160 l/S		62 Overage	156	8				s	\$
		Add/E	Edit Itemized	Catch	Add/Edit (Comm	ents Ado	d/Edit Grading and I	Pricing	Submit	Final Report	t		

- Use the drop-down menu to select the appropriate coded comment, 40 Forfeited catch IFQ beyond allowable overage.
- Click on the Save button.



Submit your final report by clicking on the Submit Final Report button.



You only need to do three more things to totally complete the landing:

1) Print your IFQ landing receipt

Report Number	Status	Transaction Number	Fish Ticket	NMFS ID	IFQ Permit	Species	Stat Area	Area	Condition	Ice/Slime	Sold Lbs.	Retained Lbs.
1	Contact NMFS Enf	178369	E20 262822	980005	980011	200 Halibut	375430	2C	04 Gutted	YES	5,560	
				View R	View Receipts to Print					neck IFQ Ba	lance	

2) print your fish ticket.



3) Print your Observer fees by clicking on the Print Observer Fee PDF button

Fish Ticket	Species	Landed Weight Sold	Round Weight Sold	IFQ Weight Sold	Landed Weight Retained	Round Weight Retained	IFQ Weight Retained	Graded and Priced Weight	Total Value
E20 262822	145 Yelloweye rf	575	575						
E20 262822	200 Halibut	5,560	6,538.56	4,903.92					
	Total:	6,135	7,113.56	4,903.92					
		bserver Fee d Obs Fee S		Obse	erver Fee Deta	ails			