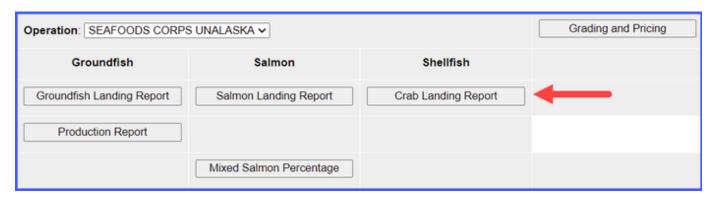
Simple Crab Landing Report

Go to: http://elandingst.alaska.gov/elandings/Login

Enter the following user ID and password:

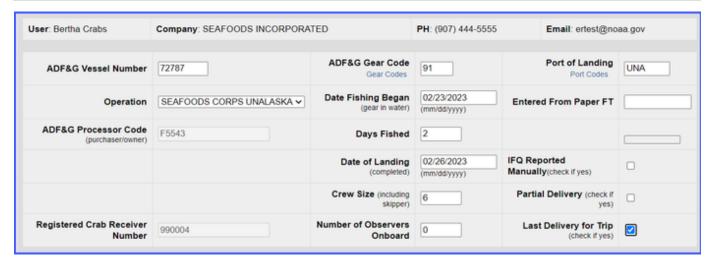
UserID	Password
bcrabs	B_crabs

From the Reports Menu page, click on the Crab Landing Report button



Enter the following vessel information:

Vessel	Gear	Crew	Observers	Date Fishing	Days	Date of	Partial	Last Delivery for Trip
ADF&G	Code	Size	Onboard	Began	Fished	Landing	Delivery	
72787	91	6	0	xx/xx/2023	2	xx/xx/2023	na	Yes



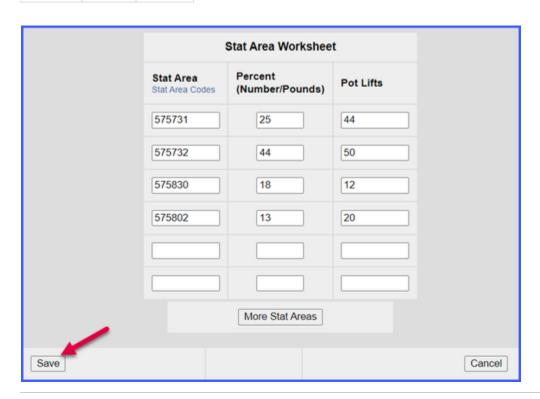
Enter the following permit information:

CFEC Permit	Management Program	NMFS ID	IFQ Permit	Species	IPQ Permit
K91T 00114M 2301M	IFQ	990031	990051	921	990022

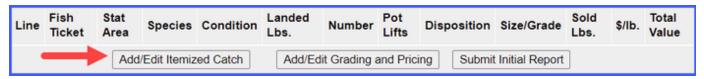
	(CFEC Permit	Worksheet				ı	FQ Perm	it Workshe	et	
CFEC Fishery	Permit Number	Permit Sequence	Management Program Management Program Codes	Program ID	Percent	NMFS ID	IFQ Permit	Species Species Codes	IPQ Permit	Area / Fishery Area/Fishery Codes	Lbs. to max- out permit
K91T	00114M	2301M	IFQ v			990031	990051	921	990022 🗸		

- Enter the stat areas as shown below but break up the percentages as you like.
 - Make sure they add up to 100% and enter your own number of pot lifts and then click on the Save button.

Stat Area	Percent	Pot Lifts
575731		
575732		
575830		
575802		



Next, you will be taken to the Crab Report Display page where you will need to find and click on the Add/Edit Itemized Catch button



- 993px993pxYou do not need to select the fish ticket or enter Stat Areas or Pot Lifts for lines 1-3 since you used the stat area worksheet.
 - Enter the catch information below and then click on the **Save** button

Species	Condition Code	Weight	Number	Disposition
921	01	1000	185	60

921	01	150	30	79	
921	01	100	20	95	

Line	Fish Ticket	Stat Area Stat Area Codes	Species Species Codes	Condition Condition Codes	Lbs.	Number	Pot Lifts	Disposition Disposition Codes
1			921	01	1000	185		60
2			921	01	150	30		79
3			921	01	100	20		95
4								
5								
6								
		Save	Save and	d Continue	More Lines	Cancel		

You will be taken back to the Crab Report Display screen.

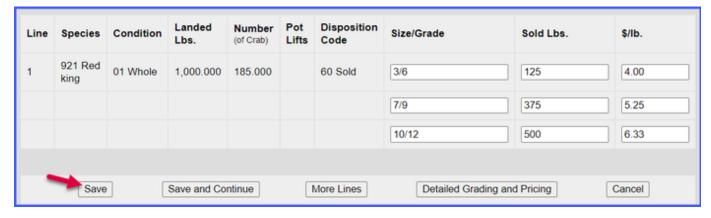
• Click on the *Allocate Permits* button to assign the fish ticket to the catch items.

	(CFEC Permi	t Worksheet										
Fish Ticket	CFEC Permit												
E23 000164	IFO												
	Allocate Permits												

• Locate and click on the Add/Edit Grading and Pricing button

Line	Fish Ticket	Stat Area	Species	Condition	Landed Lbs.	Number	Pot Lifts	Disposition	Size/Grade	Sold Lbs.	\$/lb.	Total Value
	E23 000164		921 Red king	01 Whole	1,000.000	185.000		60 Sold			\$	\$
	E23 000164		921 Red king	01 Whole	150.000	30.000		79 Deadloss			\$	\$
	E23 000164		921 Red king	01 Whole	100.000	20.000		95 Pers use			\$	\$
		Add	l/Edit Itemize	ed Catch	Add/Edit (Grading an	d Pricin	g Submit I	nitial Report			

• Enter grading and pricing values for 1,000 lbs of crab and click on the *Save* button.



You'll be returned to the Crab Report Display screen where you'll need to click on the Submit Initial Report button.

Line	Fish Ticket	Stat Area	Species	Condition	Landed Lbs.	Number	Pot Lifts	Disposition	Size/Grade	Sold Lbs.	\$/lb.	Total Value
	E23 000164		921 Red king	01 Whole	1,000.000	185.000		60 Sold	3/6	125.000	\$4.00	\$500.00
									7/9	375.000	\$5.25	\$1,968.75
									10/12	500.000	\$6.33	\$3,165.00
	E23 000164		921 Red king	01 Whole	150.000	30.000		79 Deadloss			\$	\$
	E23 000164		921 Red king	01 Whole	100.000	20.000		95 Pers use			\$	\$
		A	dd/Edit Ite	mized Catch	Add/I	Pricing Su	bmit Initial Re	port	•			

The next step is to generate your IFQ report. Scroll to the bottom of the report page and click on the Generate IFQ Reports button



Once you've verified that your pounds and allocations are correct, click on the Submit IFQ Reports button.

Report Number	Status	Transaction Number	Fish Ticket	NMFS ID	IFQ Permit	Species	IPQ Permit	Fishery	Stat Area	Condition	Sold Lbs.		Deadloss Lbs.	\$/Ib.
1			E23 000164	990031	990051	921 Red king	990022	BBR	575731	01 Whole	250	25	37	\$5.63
								BBR	575732	01 Whole	440	44	66	\$5.63
								BBR	575830	01 Whole	180	18	27	\$5.63
								BBR	575802	01 Whole	130	13	20	\$5.63
Edit IF	Q Repor	ts					Sub	omit IFQ R	eports	Check IFO) Balar	nce IF	Q Report Bu	ilder

NOTE: In the Training environment, IFQ submissions always redline.

Locate and click on the **Submit Final Report** button.

Line	Fish Ticket	Stat Area	Species	Condition	Landed Lbs.	Number	Pot Lifts	Disposition	Size/Grade	Sold Lbs.	\$/lb.	Total Value
1	E23 000164		921 Red king	01 Whole	1,000.000	185.000		60 Sold	3/6	125.000	\$4.00	\$500.00
									7/9	375.000	\$5.25	\$1,968.75
									10/12	500.000	\$6.33	\$3,165.00
2	E23 000164		921 Red king	01 Whole	150.000	30.000		79 Deadloss			\$	\$
3	E23 000164		921 Red king	01 Whole	100.000	20.000		95 Pers use			\$	\$
			Add/Edit Item	nized Catch	Grading an	ding and Pricing Submit Final Report						

You're almost done submitting your Crab IFQ Landing Report! Two more steps to go.

1. You will need to click on the View Receipts to Print button for your landing receipt

Report Number	Status	Transaction Number	Fish Ticket	NMFS ID	IFQ Permit	Species	IPQ Permit	Fishery	Stat Area	Condition	Sold Lbs.		Deadloss Lbs.	\$/lb.
1	Contact NOAA Fisheries Enforcement	194632	E23 000164	990031	990051	921 Red king	990022	BBR	575731	01 Whole	250	25	37	\$5.63
								BBR	575732	01 Whole	440	44	66	\$5.63
								BBR	575830	01 Whole	180	18	27	\$5.63
								BBR	575802	01 Whole	130	13	20	\$5.63
				Viev	v Receipt	s to Print	-			Check IFQ	Balanc	e		

2. Locate and click on the fish ticket in blue text

CFEC Permit Worksheet									
Fish Ticket Click on the blue fish ticket number below to open a printable PDF.	CFEC Permit	Permit Holder	Management Program	Management Program ID					
E23 000164	K91T00114M 2301M	KRUSTY KRAB	IFQ						
Fish Tickets w/o Prices									

You have successfully submitted a crab IFQ landing report.