# eLandings IFQ Halibut and Sablefish landing with stacked permits and using maxout feature

#### **Getting Started**

Go to: http://elandingst.alaska.gov/elandings/Login

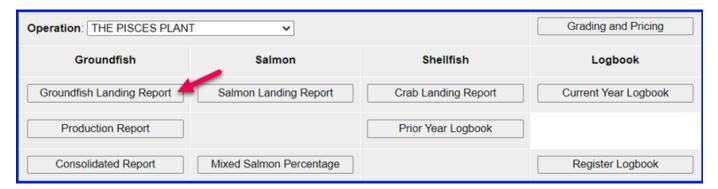
Enter the following user ID and password:

UserID	Password
DVARDEN	D_varden

A longline vessel (ADF&G# 53570) is delivering 12,000 lbs of gutted/head on IFQ halibut (with ice/slime) and 2,600 lbs of Eastern cut sablefish to The Pisces Plant in Cordova.

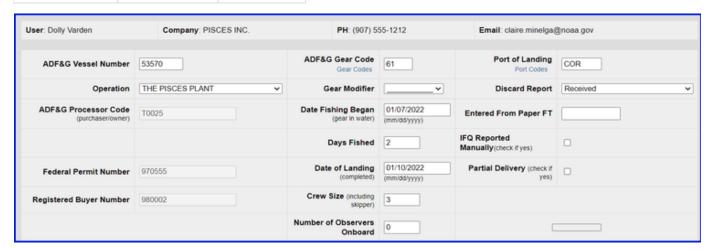
Two CFEC card holders are making the delivery: one is delivering IFQ halibut, the other IFQ sablefish. All 12,000 lbs of the halibut and 2,600 lbs of sablefish are being sold.

Create a new landing report by logging in and choosing the operation called The Pisces Plant, then click on the Groundfish Landing Report button.



Enter the Vessel Information - Feel free to change the fishing dates!

Vessel ADF&G	ADF&G Gear Code	Crew Size	No. Observers
53570	61	3	0
Date Fishing Began	Days Fished	Date of Landing	
3/xx/2022	2	3/xx/2022	



#### **Permit Information**

Enter the permit information into the CFEC permit worksheet and IFQ permit worksheet

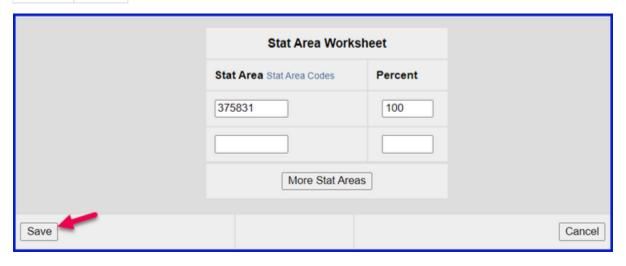
CFEC Permit - Halibut	Management Program	NMFS ID	IFQ Permits	Species	Area/Fishery	Lbs to max-out permit
B61B 00101U 2201I	IFQ	980038	980023	200	3A	
			980025	200	3A	-max out 5600
CFEC Permit - Sablefish	Management Program	NMFS ID	IFQ Permits	Species	Area/Fishery	Lbs to max-out permit
C61B 00108R 2201N	IFQ	980039	980000	710	SE	

	CFEC Permit Worksheet								IFQ Permit Worksheet IFQ Weight Calculator						
CFEC Fishery	Permit Number	Permit Sequence	Management Program Management Program Codes		Mgmt Pgm Mod	Percent	CFEC Permit Holder's NMFS ID	IFQ Permit	Species Species Codes	Area / Fishery Area/Fishery Codes	Lbs. to max-out IFQ permit				
B61B	00101U	22011	IFQ v			~	980038	980023	200	3A					
								980025	200	3A	5600				
C61B	00108R	2201N	IFQ v			~	980039	980000	710	SE					
								980002	710	SE	2000				

## **Stat Area**

Next enter the stat area, then click on "Save"

Stat Area	Percent
375831	100

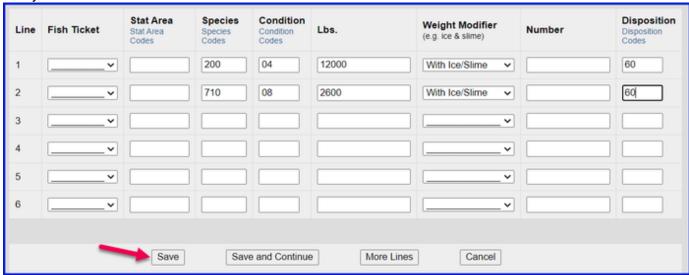


The header and permit information for the landing will save and you will be redirected to the main groundfish landing page. Now we need to enter the catch data for our landing. Scroll down and look for the "Add/Edit Itemized Catch" button

Click on the Add/Edit Itemized Catch button.



Enter your line items as shown below. Click Save.



Locate and click on the Allocate Permits button



Now all of our required information is entered. the next step is to submit your initial report by clicking on the Submit Initial Report button



Next, scroll down to your IFQ Report section and click on the Generate IFQ Reports button.

Fish Ticket	NMFS ID	IFQ Permit	Species	Area / Fishery	Lbs. to max-out permit	Sold Weight	Retained Weight	Total IFQ Weight
E22 263144	980038	980023	200 Halibut	3A				
E22 263144	980038	980025	200 Halibut	3A	5,600			
E22 263145	980039	980000	710 Sablefish	SE				
E22 263145	980039	980002	710 Sablefish	SE	2,000			
					Total:			

- Review the information entered to verify it is correct.
- If you need to make any changes, use the Edit IFQ Reports button.

Report Number	Status	Transaction Number	Fish Ticket	NMFS ID	IFQ Permit	Species	Stat Area	Area	Condition	Ice/Slime	Sold Lbs.	Retained Lbs.
1			E22 263144	980038	980025	200 Halibut	375831	3A	04 Gutted	YES	6,349	
2			E22 263144	980038	980023	200 Halibut	375831	3A	04 Gutted	YES	5,651	
3			E22 263145	980039	980002	710 Sablefish	375831	SE	08 Est cut	YES	1,286	
4			E22 263145	980039	980000	710 Sablefish	375831	SE	08 Est cut	YES	1,314	
Edit IFC	Edit IFQ Reports							FQ Rep	oorts	Check IFQ	Balance	

Review the max-out pounds for both species.

· Halibut quota pounds are debited in 05 condition while Sablefish quota pounds are debited in round weight.

If everything looks correct, click on the Submit IFQ Reports button.

Report Number	Status	Transaction Number	Fish Ticket	NMFS ID	IFQ Permit	Species	Stat Area	Area	Condition	Ice/Slime	Sold Lbs.	Retained Lbs.
1			E22 263144	980038	980025	200 Halibut	375831	3A	04 Gutted	YES	6,349	
2			E22 263144	980038	980023	200 Halibut	375831	3A	04 Gutted	YES	5,651	
3			E22 263145	980039	980002	710 Sablefish	375831	SE	08 Est cut	YES	1,286	
4			E22 263145	980039	980000	710 Sablefish	375831	SE	08 Est cut	YES	1,314	
Edit IFC	Edit IFQ Reports Submit IFQ Reports Check IFQ Balance											

NOTE: You will get a message telling you to contact NMFS Enforcement due to the PNOL requirement. This happens every time IFQ reports are submitted in Training.

At this point you can do your grading and pricing by click on the Add/Edit Grading and Pricing button

Line	Fish Ticket	Stat Area	Species	Condition	Landed Lbs.	Num.	Disposition	Landed Lbs. with ice/slime deduction	Sold Condition	Prod Type	Size/Grade	Sold Lbs.	\$/lb.	Total Value
1	E22 263144		200 Halibut	04 Gutted	12,000 I/S		60 Sold	11,760					\$	\$
2	E22 263145		710 Sablefish	08 Est cut	2,600 I/S		60 Sold	2,548					\$	\$
			Ad	d/Edit Item	ized Catch		Add/Edit Gr	ading and Pricing	Submit Fir	nal Repor	t			

## Now you can submit your final report by clicking on Submit Final Report button

Line	Fish Ticket	Stat Area	Species	Condition	Landed Lbs.	Num.	Disposition	Landed Lbs. with ice/slime deduction	Sold Condition	Prod Type	Size/Grade	Sold Lbs.	\$/Ib.	Total Value
1	E22 263144		200 Halibut	04 Gutted	12,000 I/S		60 Sold	11,760					\$	\$
2	E22 263145		710 Sablefish	08 Est cut	2,600 I/S		60 Sold	2,548					\$	\$
			Ad	d/Edit Item	ized Catch		Add/Edit Gr	ading and Pricing	Submit Fir	nal Repor	rt			

## There are a few more things you will need to do:

1. Print your landing receipt by clicking on the View Receipts to Print button

Report Number	Status	Transaction Number	Fish Ticket	NMFS ID	IFQ Permit	Species	Stat Area	Area	Condition	Ice/Slime	Sold Lbs.	Retained Lbs.
1	Contact NOAA Fisheries Enforcement	188823	E22 263144	980038	980025	200 Halibut	375831	3A	04 Gutted	YES	6,349	
2	Contact NOAA Fisheries Enforcement	188823	E22 263144	980038	980023	200 Halibut	375831	ЗА	04 Gutted	YES	5,651	
3	Contact NOAA Fisheries Enforcement	188824	E22 263145	980039	980002	710 Sablefish	375831	SE	08 Est cut	YES	1,286	
4	Contact NOAA Fisheries Enforcement	188824	E22 263145	980039	980000	710 Sablefish	375831	SE	08 Est cut	YES	1,314	
				View Re	eceipts to l	Print —			С	heck IFQ Ba	alance	

#### 2. Print your fish tickets

		CF	EC Permit Wo	rksheet		
Fish Ticket Click on the blue fish ticket number below to open a printable PDF.	CFEC Permit	Permit Holder	Management Program	Management Program Mod	Management Program ID	Percent
E22 263144	B61B00101U 2201I	DENNY DEMO	IFQ			50
E22 263145	C61B00108R 2201N	BLACKIE COD	IFQ			50
	•	F	ish Tickets w/o I	Prices		

Fish Ticket	Species	Landed Weight Sold	Round Weight Sold	IFQ Weight Sold	Landed Weight Retained	Round Weight Retained	IFQ Weight Retained	Graded and Priced Weight	Total Value
E22 263144	200 Halibut	12,000	14,112	10,584					
E22 263145	710 Sablefish	2,600	4,044.4444	4,044.4444					
	Total:	14,600	18,156.4444	14,628.4444					
	_	ew Observer ended Obs Fo	Observer Fee Details						

#### **Print Individual IFQ Permit Reports**

In the training example you just ran through, there were multiple IFQ permits (4 total) but only two CFEC permit holders.

You can print out individual IFQ Permit reports which will include grading and pricing if you added them.

• Locate the correct permit under the IFQ Reports section and click on the permit in blue text to generate a report.

IFQ Reports										
Fish Ticket	NMFS ID	IFQ Permit Click on the blue IFQ permit number below to open a printable PDF.	Species	Area / Fishery	Lbs. to max- out permit	Sold Weight	Retained Weight	Total IFQ Weight		
E22 263144	980038	980025	200 Halibut	3A	5,600	6,349		5,599.818		
E22 263144	980038	980023	200 Halibut	3A		5,651		4,984.182		
E22 263145	980039	980002	710 Sablefish	SE	2,000	1,286		2,000.4444		
E22 263145	980039	980000	710 Sablefish	SE		1,314		2,044		
					Total:	14,600		14,628.4444		

• If grading & pricing has been done, that information will also be displayed in the permit report.

To download the instructions in a Word document, click on the link below.