eLandings IFQ Halibut and Sablefish landing with stacked permits and using max-out feature

Getting Started

Go to: https://elandingst.alaska.gov/web

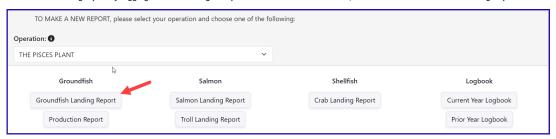
Enter the following user ID and password:

UserID	Password
DVARDEN	D_varden

A longline vessel (ADF&G# 53570) is delivering 12,000 lbs of gutted/head on IFQ halibut (with ice/slime) and 2,600 lbs of Eastern cut sablefish to The Pisces Plant in Cordova.

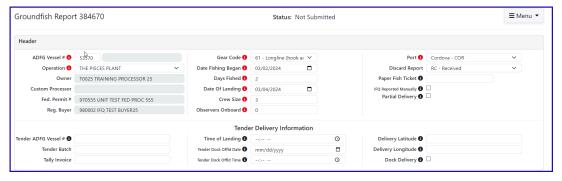
Two CFEC card holders are making the delivery: one is delivering IFQ halibut, the other IFQ sablefish. All 12,000 lbs of the halibut and 2,600 lbs of sablefish are being sold.

Create a new landing report by logging in and choosing the operation called The Pisces Plant, then click on the Groundfish Landing Report button.



Enter the Vessel Information - Feel free to change the fishing dates!

Vessel ADF&G	ADF&G Gear Code	Crew Size	No. Observers
53570	61	3	0
Date Fishing Began	Days Fished	Date of Landing	
3/xx/2023	2	3/xx/2023	

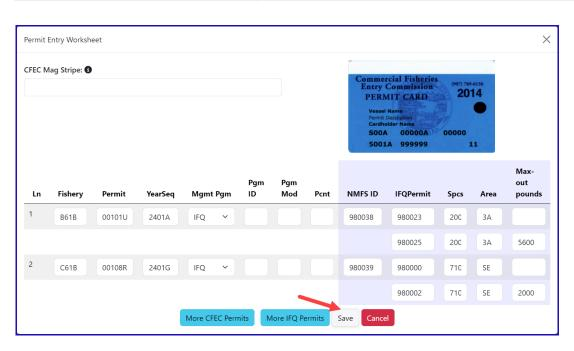


Permit Information

Enter the permit information into the Permit Entry worksheet.

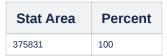
CFEC Permit - Halibut	Management Program	NMFS ID	IFQ Permits	Species	Area/Fishery	Lbs to max-out permit
B61B 00101U 2401A	IFQ	980038	980023 980025	200 200	3A 3A	-max out 5600
CFEC Permit - Sablefish	Management Program	NMFS ID	IFQ Permits	Species	Area/Fishery	Lbs to max-out

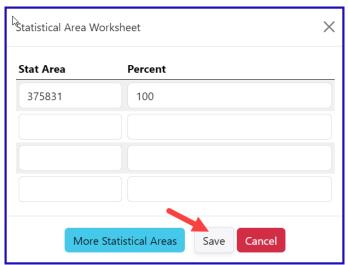
CFEC Permit - Halibut	Management Program	NMFS IFQ Permits		Species	Area/Fishery	Lbs to max-out permit	
						permit	
C61B 00108R 2401G	IFQ	980039	980000 980002	710 710	SE SE	-max out 2000	



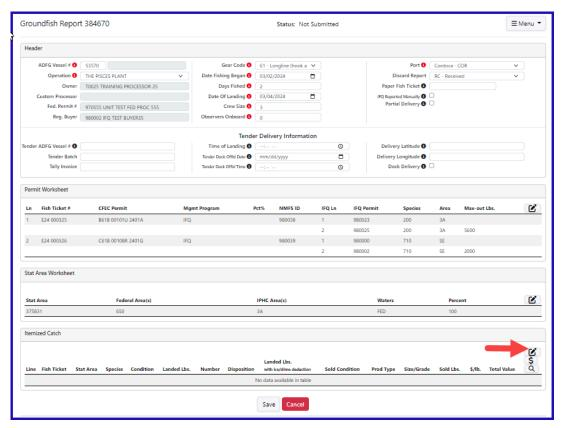
Stat Area

Next enter the stat area, then click on "Save"

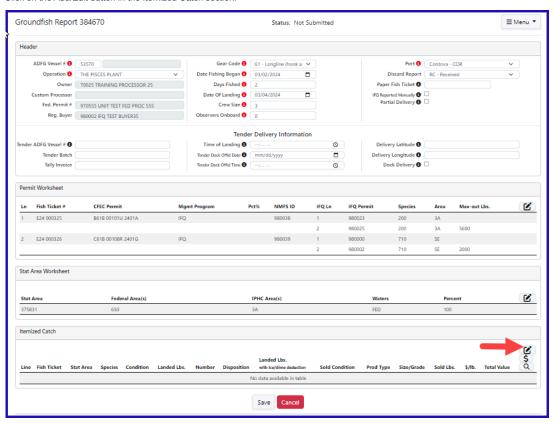




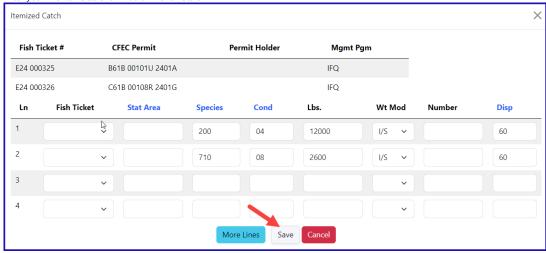
The header and permit information for the landing will save and you will be redirected to the main groundfish landing page. Now we need to enter the catch data for our landing. Scroll down and look for the Add/Edit button in the Itemized Catch section.



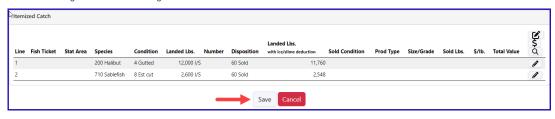
Click on the Add/Edit button in the Itemized Catch section.



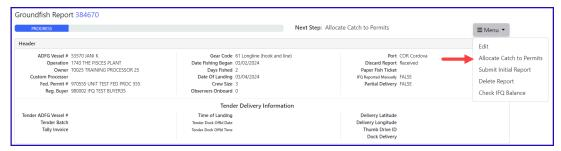
Enter your line items as shown below. Click Save.



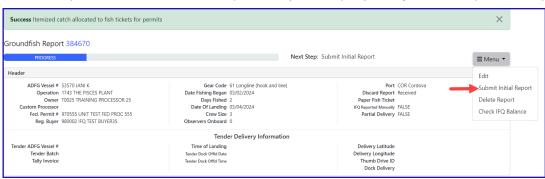
You will be brought to the main landing screen. Next click on the Save button.



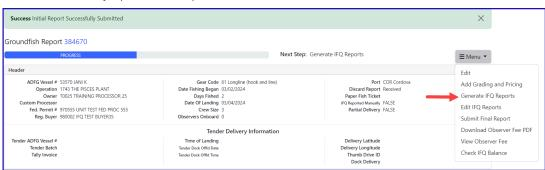
From the dropdown menu select Allocate Catch to Permits.



Now all of our required information is entered. the next step is to submit your initial report by selecting Submit Initial Report from the dropdown menu.



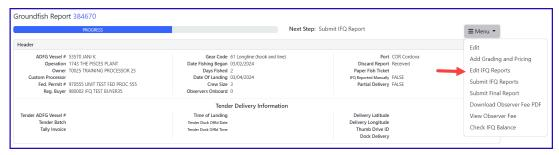
Next, select Generate IFQ Reports from the dropdown menu.



· Review the information in the IFQ Report section and verify it is correct.

IFQ Report	FQ Report													
Fish Ticket	Ticket NMFS ID IFQ Permit Species		Area / Fishery Max-o		Max-out Lbs. Sold Weight		Retair	ned Weight	Total I	FQ Weight				
E24 000325	980038	980023	200 Halibu	ıt	3A		5,6	51			4,984			
E24 000325	980038	980025	200 Halibu	ıt	3A	5600	6,3	49			5,600			
E24 000326	980039	980000	710 Sablef	ish	SE		1,3	14			2,044			
E24 000326	980039	980002	710 Sablef	ish	SE	2000 1,286		1,286			2,000			
						Total:	14,	600			14,628			
Rpt # Status	Transaction N	Number	Fish Ticket	NMFS ID	IFQ Permit	Species	Stat Area	Area	Condition	Ice/Slime	Sold Lbs.	Retained Lbs.		
1			E24 000325	980038	980025	200 Halibut	375831	3A	4 Gutted	YES	6,349			
2			E24 000325	980038	980023	200 Halibut	375831	3A	4 Gutted	YES	5,651			
3			E24 000326	980039	980002	710 Sablefish	375831	SE	8 Est cut	YES	1,286			
4			E24 000326	980039	980000	710 Sablefish	375831	SE	8 Est cut	YES	1,314			

• If you need to make any changes, use the Edit IFQ Reports button.

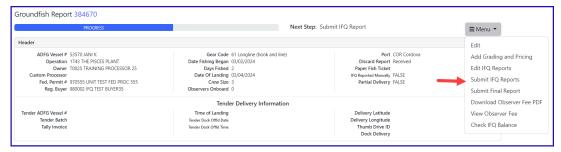


Review the max-out pounds for both species.

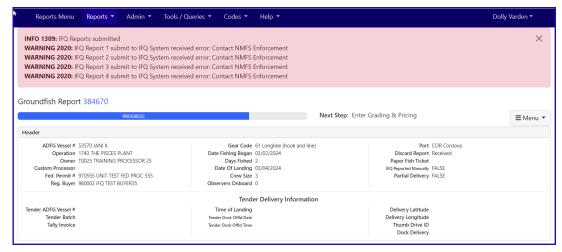
· Halibut quota pounds are debited in 05 condition while Sablefish quota pounds are debited in round weight.

IFQ Report												
Fish Ticket	NMFS ID	IFQ Permit	Species		Area / Fishery	Max-out Lbs.	Solo	d Weight	Retair	ed Weight	Total I	FQ Weight
E24 000325	980038	980023	200 Halibut		ЗА		5,65	1			4,984	
E24 000325	980038	980025	200 Halibut		ЗА	5600	6,34	9			5,600	
E24 000326	980039	980000	710 Sablefi	sh :	SE		1,31	4			2,044	
E24 000326	980039	980002	710 Sablefi	sh :	SE	2000	1,28	6			2,000	
						Total:	14,6	00			14,628	
Rpt # Status	Transaction N	lumber	Fish Ticket	NMFS ID	IFQ Permit	Species	Stat Area	Area	Condition	Ice/Slime	Sold Lbs.	Retained Lbs.
1			E24 000325	980038	980025	200 Halibut	375831	3A	4 Gutted	YES	6,349	
2			E24 000325	980038	980023	200 Halibut	375831	3A	4 Gutted	YES	5,651	
3			E24 000326	980039	980002	710 Sablefish	375831	SE	8 Est cut	YES	1,286	
4			E24 000326	980039	980000	710 Sablefish	375831	SE	8 Est cut	YES	1,314	

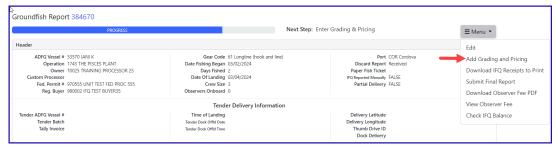
If everything looks correct, click on theMenu and select Submit IFQ Reports.



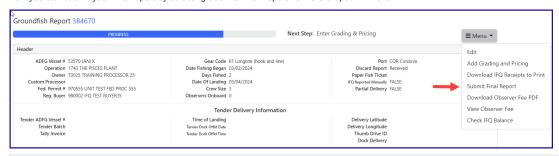
NOTE: You will get a message telling you to contact NMFS Enforcement due to the PNOL requirement. This happens every time IFQ reports are submitted in Training.



At this point you can do your grading and pricing by selecting on the Add Grading and Pricing.

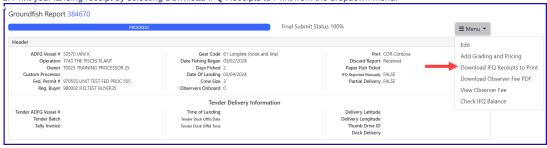


Now you can submit your final report by selecting Submit Final Report from the dropdown menu.



There are a few more things you will need to do:

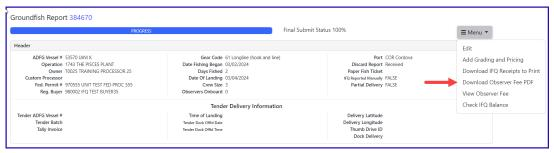
1. Print your landing receipt by selecting Download IFQ Receipts to Print from the dropdown menu.



2. Print your fish tickets

Permit Worksheet	Permit Worksheet												
Fish Ticket #	CFEC Permit	Permit Holder	Mgmt Program	Pct%	NMFS ID	IFQ Permit	Species	Area	Max-out Lbs.				
E24 000325	B61B 00101U 2401A	DENNY DEMO	IFQ	50	980038	980023	200	3A					
						980025	200	3A	5600				
E24 000326	C61B 00108R 2401G	BLACKIE COD	IFQ	50	980039	980000	710	SE					
						980002	710	SE	2000				

3. Print your observer fee PDF by clicking on the Download Observer Fee PDF from the dropdown menu.



Print Individual IFQ Permit Reports

In the training example you just ran through, there were multiple IFQ permits (4 total) but only two CFEC permit holders.

You can print out individual IFQ Permit reports which will include grading and pricing if you added them.

· Locate the correct permit under the IFQ Reports section and click on the permit in blue text to generate a report.

IFQ Rep	¹ Q Report													
Fish Tic	ket	NMFS ID	IFQ Permit	Species	Are	a / Fishery	Max-	out Lbs.	Sold Weight		Retained Wei	ght	Total IFQ	Weight
E24 000	325	980038	980023	200 Halibut	3A				5,651				4,984	
E24 000	325	980038	980025	200 Halibut	3A		5600		6,349				5,600	
E24 000	326	980039	980000	710 Sablefish	SE				1,314				2,044	
E24 000	326	980039	980002	710 Sablefish	SE		2000		1,286				2,000	
							Total:		14,600				14,628	
Rpt#	Status		Transactio	n Number	Fish Ticket	NMFS ID	IFQ Permit	Species	Stat Area	Area	Condition	Ice/Slime	Sold Lbs.	Retained Lbs.
1	Contact N	MFS Enforcement	199787		E24 000325	980038	980025	200 Halibut	375831	3A	4 Gutted	YES	6,349	
2	Contact N	MFS Enforcement	199787		E24 000325	980038	980023	200 Halibut	375831	3A	4 Gutted	YES	5,651	
3	Contact N	MFS Enforcement	199788		E24 000326	980039	980002	710 Sablefish	375831	SE	8 Est cut	YES	1,286	
4	Contact N	MFS Enforcement	199788		E24 000326	980039	980000	710 Sablefish	375831	SE	8 Est cut	YES	1,314	

• If grading & pricing has been done, that information will also be displayed in the permit report.

To download the instructions in a Word document, click on the link below.

eLandings IFQ Halibut and Sablefish landing with stacked permits and using max-out feature