CDQ halibut landing report with multiple permits and using max out feature

Go to: http://elandingst.alaska.gov/elandings/Login

Enter the following user ID and password:

UserID	Password
DVARDEN	D_varden

Scenario

A longline vessel (ADF&G# 36041) is delivering 2,000 lbs of gutted/head on CDQ halibut (with ice/slime) to The Pisces Plant. Two CFEC card holders are making the delivery.

All 8,000 lbs of the halibut are being sold.

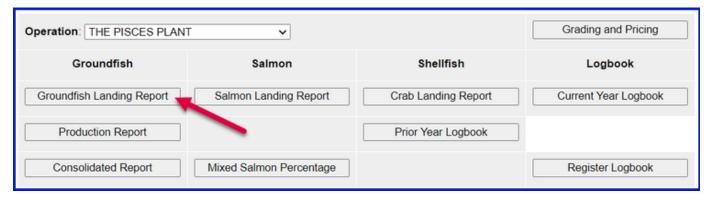
One of the card holders only has 850lbs left on his permit so we are going to use the max-out field to properly allocate those pounds to his permit.

The remaining halibut pounds will be allocated to the other permit holder.

All of the catch was made in statistical area 375430.

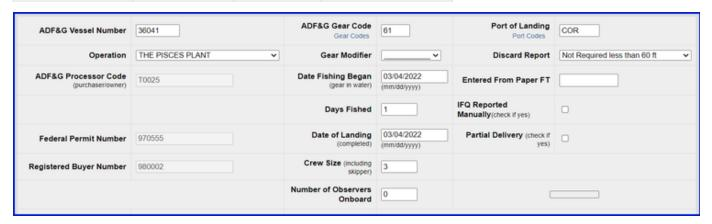
Create a new landing report by logging in to http://elandingst.alaska.gov/ and choosing the operation called The Pisces Plant.

Click on the Groundfish Landing Report button.



Enter Vessel information

ADF&G Vessel Number	ADF&G Gear Code	Crew Size	No. of Observers
36041	61	3	0
Date Fishing Began	Days Fished	Date of Landing	Discard Report
03/xx/2022	1	03/xx/2022	Not Required, less than 60 ft



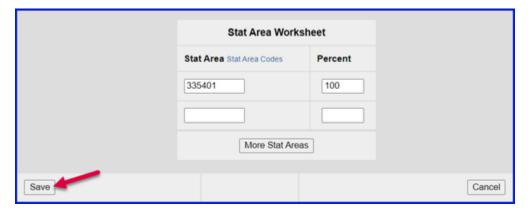
Enter Permit information - when using the max-out feature, the IPHC Area must be entered.

CFEC Permit	Management Program	Program ID	NMFS ID	IFQ Permit	Species	Area/Fishery	Pounds to Max-out
B61B 00101U 2201I	CDQ	52	980038	980003	200	2C	850
B61B 00104W 2201V	CDQ	52	980032	980065	200	2C	

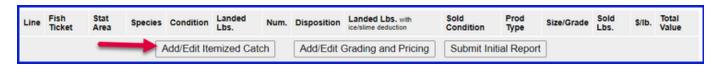
	CFEC Permit Worksheet								IFQ Permit Worksheet IFQ Weight Calculator						
CFEC Fishery	Permit Number	Permit Sequence	Management Program Management Program Codes		Mgmt Pgm Mod	Percent	CFEC Permit Holder's NMFS ID	IFQ Permit	Species Species Codes	Area / Fishery Area/Fishery Codes	Lbs. to max-out IFQ permit				
B61B	00101U	22011	CDQ V	52			980038	980003	200	2C	800				
B61B	00104W	2201V	[cno]	[52			980032	980065	200	20					
BOIB	00104W	22010	CDQ V	52			960032	900005	200	2C					

Enter Stat Area





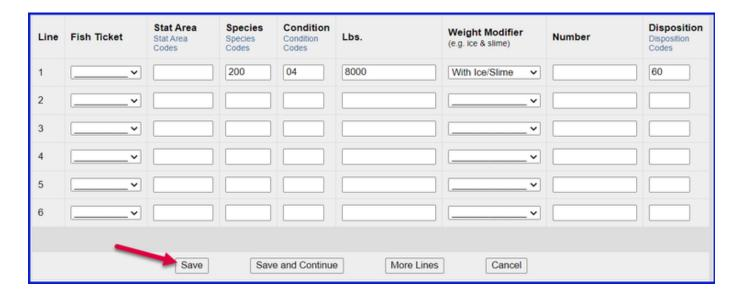
Click on the Add/Edit Itemized Catch button



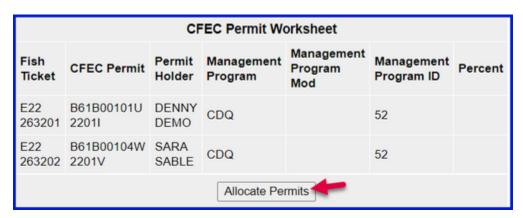
Add Line Item information and click on Save

• You can select your fish ticket when entering line item information or you can allocate after you save

Species	Condition	Lbs	Weight Modifier	Disposition
200	04	8000	With Ice/Slime	60



Click on the Allocate Permits button to assign the landed weights to the permits



Click on the Submit Initial Report button



Click on the *Generate IFQ Report* button. Notice the max-out 850 pounds were allocated to permit 980003.

Fish Ticket	NMFS ID	IFQ Permit	Species	Area / Fishery	Lbs. to max-out permit	Sold Weight	Retained Weight	Total IFQ Weight		
E22 263201	980038	980003	200 Halibut	2C	800					
E22 263202	980032	980065	200 Halibut	2C						
					Total:					
Edit IFQ Reports Check IFQ Balance										

Review information for accuracy then click on Submit IFQ Reports

Report Number	Status	Transaction Number	Fish Ticket	NMFS ID	IFQ Permit	Species	Stat Area	Area	Condition	Ice/Slime	Sold Lbs.	Retained Lbs.
1			E22 263201	980038	980003	200 Halibut	335401	2C	04 Gutted	YES	907	
2			E22 263202	980032	980065	200 Halibut	335401	2C	04 Gutted	YES	7,093	
Edit IFQ Reports Submit IFQ Reports Check IFQ Balance												

Submit your final report by clicking on the Submit Final Report button

Line	Fish Ticket	Stat Area	Species	Condition	Landed Lbs.	Num.	Disposition	Landed Lbs. with ice/slime deduction	Sold Condition	Prod Type	Size/Grade	Sold Lbs.	\$/lb.	Total Value
1	E22 263201		200 Halibut	04 Gutted	907 I/S		60 Sold	888.86					s	\$
2	E22 263202		200 Halibut	04 Gutted	7,093 I/S		60 Sold	6,951.14					s	\$
			Ad	dd/Edit Iten	nized Catch		Add/Edit G	rading and Pricing	Submit F	inal Repo	ort			

There are two more steps to completion.

1. Click on the View Receipts to Print button and print.

Report Number	Status	Transaction Number	Fish Ticket	NMFS ID	IFQ Permit	Species	Stat Area	Area	Condition	Ice/Slime	Sold Lbs.	Retained Lbs.
1	Contact NOAA Fisheries Enforcement	189085	E22 263201	980038	980003	200 Halibut	335401	2C	04 Gutted	YES	907	
2	Contact NOAA Fisheries Enforcement	189085	E22 263202	980032	980065	200 Halibut	335401	2C	04 Gutted	YES	7,093	
				View Receipts to Print				С	heck IFQ Ba	alance		

NOTE: In the training environment you will always get a message to contact NOAA OLE when landing IFQ halibut or sablefish due to the PNOL requirement.

- At this point you can also print IFQ permit reports for each permit holder if requested. Grading and Pricing should be added prior to printing these so a full accounting occurs.
- 2. Print your fish tickets by going up to the CFEC Permits box and click on the fish ticket number in blue text.

		CF	EC Permit Wo	orksheet		
Fish Ticket Click on the blue fish ticket number below to open a printable PDF.	CFEC Permit	Permit Holder	Management Program	Management Program Mod	Management Program ID	Percent
E22 263201	B61B00101U 2201I	DENNY DEMO	CDQ		52	50
E22 263202	B61B00104W 2201V	SARA SABLE	CDQ		52	50
		F	ish Tickets w/o	Prices		

3. Lastly, you will want to print the Observer fee PDF which should have assessed fees within 20 minutes of submitting your IFQ report.

Fish Ticket	Species	Landed Weight Sold	Round Weight Sold	IFQ Weight Sold	Landed Weight Retained	Round Weight Retained	IFQ Weight Retained	Graded and Priced Weight
E22 263201	200 Halibut	907	1,066.632	799.974				
E22 263202	200 Halibut	7,093	8,341.368	6,256.026				
	Total:	8,000	9,408	7,056				
	_	iew Observer tended Obs F		_		Obs	erver Fee Deta	ails