CDQ halibut, single permit landing report

Go to: http://elandingst.alaska.gov/elandings/Login

Enter the following user ID and password:

UserID	Password
DVARDEN	D_varden

Scenario

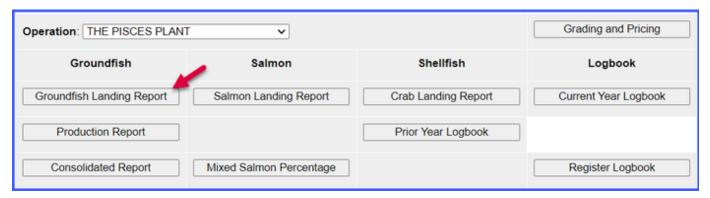
A longline vessel (ADF&G# 44441) is delivering 800 lbs of head on/gutted CDQ halibut (with ice/slime) to the Pisces Plant in Cordova. One CFEC card holder is making the delivery.

All 800 lbs of the halibut are being sold.

All of the catch was made in Stat Area 705703.

Create a new landing report by logging in and choosing the operation called The Pisces Plant.

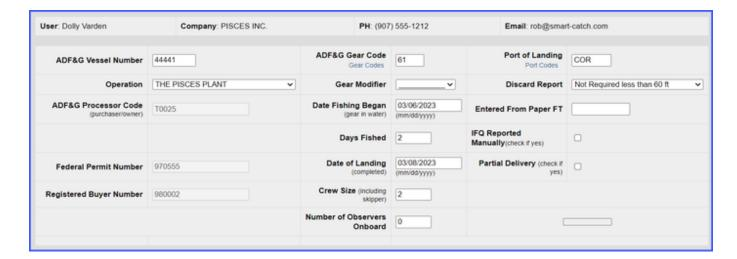
Click on the Groundfish Landing Report button.



Enter Vessel Information

Please use different fishing dates than those displayed in the exercise (no future dates).

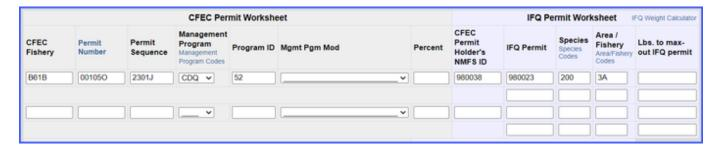
ADF&G Vessel No.	ADF&G Gear Code	Crew Size	No. Observers
44441	61	2	0
Date Fishing Began	Days Fished	Date of Landing	
	_		



Enter Permit Information

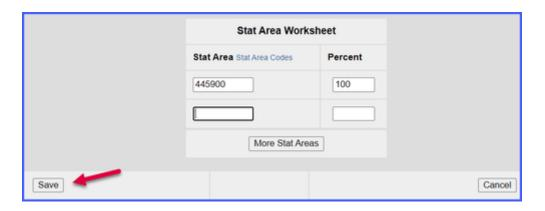
CFEC Permit	Management Program	Management Program	NMFS ID	IFQ Permit	Species	Area
B61B 00105O 2301J	CDQ	52	980038	980023	200	3A

Enter Species Code 200 and Fishery Area 3A



Enter Statistical Area & Save



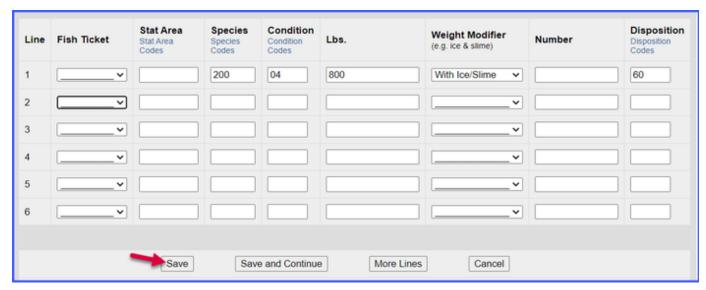


Click on the Add/Edit Itemized Catch button.

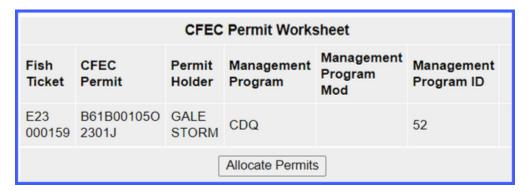


Add Line Item information. Click on Save.





If you didn't select a fish ticket in the previous step click on the Allocate Permits button



Click on the Submit Initial Report button.



Scroll down to the bottom of the page and click on the Generate IFQ Report button to generate your reports

Fish Ticket	NMFS ID	IFQ Permit	Species	Area / Fishery	Lbs. to max-out permit	Sold Weight	Retained Weight	Total IFQ Weight		
E23 000159	980038	980023	200 Halibut	3A						
					Total:					
Edit IFQ	Edit IFQ Reports Check IFQ Balance									

Verify the information you have entered is correct and click on the Submit IFQ Reports button to submit your IFQ report.

At the top of the Groundfish Report Display screen you should see a warning message that states "Are you sure you want to submit your IFQ reports".

• Scroll down to the bottom of the screen verify your information is correct and click on the Submit IFQ Reports button.

Report Number	Status	Transaction Number	Fish Ticket	NMFS ID	IFQ Permit	Species	Stat Area	Area	Condition	Ice/Slime	Sold Lbs.	Retained Lbs.
1			E23 000159	980038	980023	200 Halibut	445900	ЗА	04 Gutted	YES	800	
Edit IFQ Reports Check IFQ Balance												

Next you will scroll to the middle of the screen and click on the Submit Final Report button.

Report Number	Status	Transaction Number	Fish Ticket	NMFS ID	IFQ Permit	Species	Stat Area	Area	Condition	Ice/Slime	Sold Lbs.	Retained Lbs.
1			E23 000159	980038	980023	200 Halibut	445900	3A	04 Gutted	YES	800	
Edit IFO	Reports					Submit	IFQ Re	ports	Check IFQ I	Balance		

You will need to print the IFQ landing report receipt by clicking on the View Receipts to Print button, as shown below.

· You can also print an IFQ Permit report as well. This works particularly well when there are multiple IFQ permits in one landing report.

Report Number	Status	Transaction Number	Fish Ticket	NMFS ID	IFQ Permit	Species	Stat Area	Area	Condition	Ice/Slime	Sold Lbs.	Retained Lbs.
1	Contact NOAA Fisheries Enforcement	194623	E23 000159	980038	980023	200 Halibut	445900	3A	04 Gutted	YES	800	
View Receipts to Print								Cł	neck IFQ Ba	lance		

Print the fish ticket by clicking on the link in blue text in the CFEC Permit Worksheet box.

		CFEC	Permit Works	sheet	
Fish Ticket Click on the blue fish ticket number below to open a printable PDF.	CFEC Permit	Permit Holder	Management Program	Management Program Mod	Management Program ID
E23 000159	B61B00105O 2301J	GALE STORM	CDQ		52
		Fish	Tickets w/o Pric	es	

Once you have printed your IFQ landing report receipt and fish ticket, you're almost done!

Printing out the Observer Fee PDF is the last step you'll need to take. It should take no more than 20 minutes before they populate.

Fish Ticket	Species	Landed Weight Sold	Round Weight Sold	IFQ Weight Sold	Landed Weight Retained	Round Weight Retained	IFQ Weight Retained	Graded and Priced Weight	Total Value
E23 000159	200 Halibut	800	940.8	705.6					
	Total:	800	940.8	705.6					
		w Observer F			Ob	server Fee De	tails		

NOTE: In the training environment you will always get a message to contact NOAA OLE when landing IFQ halibut or sablefish due to the PNOL requirement.

To download the PF instruction for this training scenario, please click on the link below: