eLandings Simple IFQ Landing Report

Simple IFQ Landing Report

Go to: http://elandingst.alaska.gov/elandings/Login

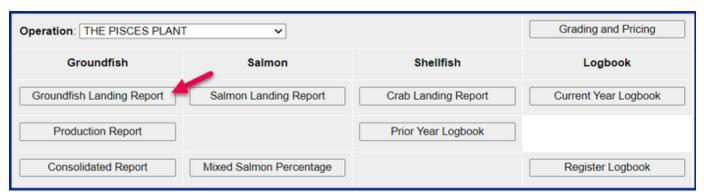
Enter the following user ID and password:

UserID	Password
DVARDEN	D_varden

IFQ and Groundfish Landing Report

On the main reports page of eLandings, you should see The Pisces Plant in the Operation field

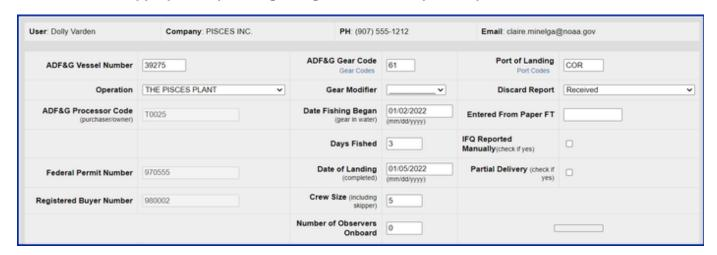
• Click on the **Groundfish Landing Report** button.



1. Enter vessel and fishing trip date values:

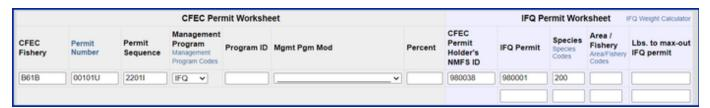
ADF&G Vessel Number	ADF&G Gear Code	Crew Size	No. of Observers
39275	61	5	0
Date Fishing Began	Days Fished	Date of Landing	

• Select the appropriate option regarding the Discard Report drop-down menu.

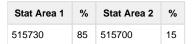


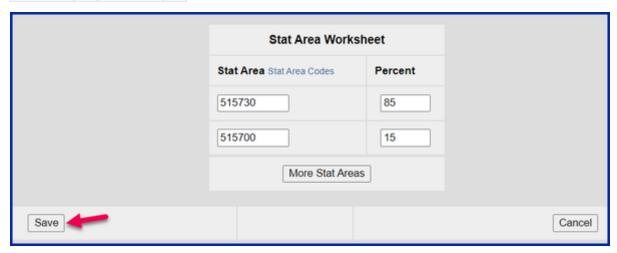
2. Scroll down to the CFEC Permit Worksheet. Enter the following permit and species values.

CFEC Fishery	Permit No.	Permit Sequence
B61B	00101U	22011
Management Program	Program ID	Percent
IFQ	leave blank	leave blank
CFEC Permit Holder's NMFS ID	IFQ Permit	Species
980038	980001	200



3. Scroll down to the <u>Stat Area Worksheet</u>. Enter the following State statistical areas and percentages and then Click Save.





Adding Catch Information

• Click on the Add/Edit Itemized Catch button

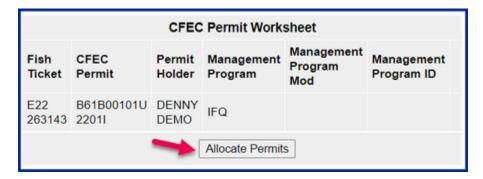
	CFEC Permit Worksheet										Stat Area Worksheet						
Fish Tick		CFE Pern	_	Permit Holder		igement ram	Mana Progr Mod	gement ram	Management Program ID		Stat Area	Federal Reporting Area	IPHC Regulatory Area	Wate	rs	Percent	
E22 2631		B618 2201	B00101U II	DENNY DEMO	IFQ						515730	630	3A	FED		85	
											515700	630	3A	FED		15	
Line	Fish Ticks		Stat Area S	pecies Co	ndition	Landed Lbs.	Num.	Disposition	on Landed Lbs. wi		Sold Condition	on Type	Size/Grade	Sold Lbs.	\$/lb.	Total Value	
				Add/Ed	dit Itemi	zed Catch		Add/Edit	Grading and Pric	ing	Subi	mit Initial Re	port				

- You do not need to select the fish ticket number at this point; you can use the Allocate Permits function after you save your catch information.
- Enter the following species, condition codes, weights, and disposition codes. Click Save.

Species Code	Condition Code	Weight	Weight Modifier	Disposition Code
200	04	7215	w/ice and slime	60
145	03	250	None	95 (retained for personal use)



Click on the Allocate Permits button



• Click on the **Submit Initial Report** button



IFQ Reports

• Scroll down to the bottom of the screen and click on the **Generate IFQ Reports** button.

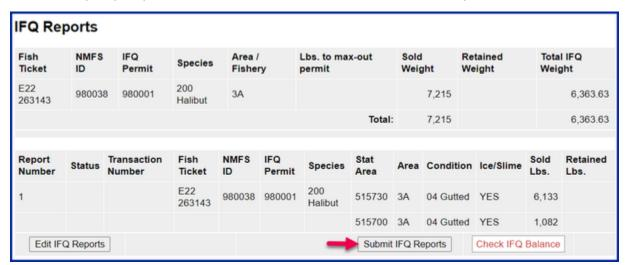


· A message will appear to let you know that the reports have been successfully generated

Groundfish Report Display

INFO - 1221: One IFQ Report generated. Please review report contents and use Submit button to submit

• Carefully verify that your IFQ information is correct and then click on the **Submit IFQ Reports** button.



NOTE: In the training environment, you will always get a red line error telling you to contact NMFS Enforcement, disregard in this instance.

Report Number	Status	Transaction Number	Fish Ticket	NMFS ID	IFQ Permit	Species	Stat Area	Area	Condition	Ice/Slime	Sold Lbs.	Retained Lbs.
1	Contact NOAA Fisheries Enforcement	188822	E22 263143	980038	980001	200 Halibut	515730	3A	04 Gutted	YES	6,133	
							515700	ЗА	04 Gutted	YES	1,082	
				View F	Receipts t	o Print			С	heck IFQ B	alance	

At the top of the Groundfish Report Display the screen you should see an information message that states "IFQ reports submitted".

• Scroll down and click on the Add/Edit Grading and Pricing button.



Enter the following condition codes, product types, sizing and grading information, sold pounds, and price per sold pound. Click on Save.

Species	Sold Condition	Product Type	Size/Grade	Sold Pounds	\$/lb
200	05	Р	10-20	5200	4.00
200	05	Р	20-30	2015	4.25

Line	Species	Condition	Landed Lbs.	Disp. Code	Lbs. with ice/slime deduction	Sold Condition Code Condition Codes	Prod Type P/A	Size/Grade	Sold Lbs.	\$/lb.
1	200 Halibut	04 Gutted	7,215 I/S	60 Sold	7,070.7	05	Р	10/20	5200	4.00
						05	P	20/30	2015	4.25

You will be taken back to the main report screen. Click on the Submit Final Report button.

Line	Fish Ticket	Stat Area	Species	Condition	Landed Lbs.	Num.	Disposition	Landed Lbs. with ice/slime deduction	Sold Condition	Prod Type	Size/Grade	Sold Lbs.	\$/lb.	Total Value
1	E22 263143		200 Halibut	04 Gutted	7,215 l/S		60 Sold	7,070.7	05 H + G 05 H + G	P P	10/20	5,200 2,015	\$4.00 \$4.25	\$20,800.00 \$8,563.75
2	E22 263143		145 Yelloweye rf	03 Bled	250		60 Sold						\$	\$
			Add/E	dit Itemize	d Catch	Α	dd/Edit Grad	ding and Pricing	Subi	mit Fina	Report			


At the top of the report screen verify the report status says Final Report Submitted.

Landing Report 376258 - Final Report Submitted

Now that you have Final Submitted your report, you only have a few things left to do.

1) Print your landing receipt by click on the View Receipts to Print button at the bottom of the reports page

Report Number	Status	Transaction Number	Fish Ticket	NMFS ID	IFQ Permit	Species	Stat Area	Area	Condition	Ice/Slime	Sold Lbs.	Retained Lbs.
1	Contact NOAA Fisheries Enforcement	188822	E22 263143	980038	980001	200 Halibut	515730	3A	04 Gutted	YES	6,133	
			_				515700	3A	04 Gutted	YES	1,082	
				View F	Receipts t	o Print			С	heck IFQ B	alance	



3) Print your Observer Fee PDF by clicking on the View Observer PDF button

Summary										
Fish Ticket	Species	Landed Weight Sold	Round Weight Sold	IFQ Weight Sold	Landed Weight Retained	Round Weight Retained	IFQ Weight Retained	Graded and Priced Weight	Total Value	
E22 263143	145 Yelloweye rf	250	255.102							
E22 263143	200 Halibut	7,215	8,484.84	6,363.63				7,215	\$29,363.75	
	Total:	7,465	8,739.942	6,363.63				7,215	\$29,363.75	
View Observer Fee PDF Extended Obs Fee Search Observer Fee Details										

To download and view the instructions in a word document, click on the link below.