eLandings IFQ sablefish landing report with multiple CFEC permits

Getting Started

Go to: http://elandingst.alaska.gov/elandings/Login

Enter the following user ID and password:

UserID	Password
DVARDEN	D_varden

Scenario

A longline vessel (ADF&G# 10620) is delivering 18,000 lbs of condition 01 sablefish to The Pisces Plant.

There are two CFEC permit holders making the delivery: one wants to allocate 14,400 lbs of sablefish to his permit, the other wants to allocate 3,600 lbs to her permit.

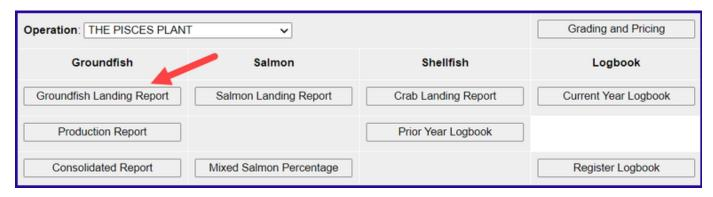
In this instance, we'll use the percent filed of the permit worksheet to allocate the catch. All 18,000 lbs of the sablefish is being sold for human consumption.

The sablefish was harvested in the following stat areas:

365701 & 365630

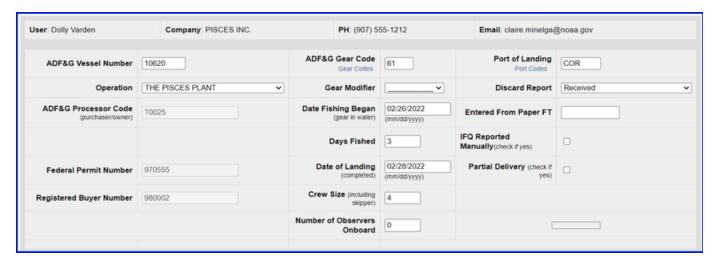
Create a new groundfish landing report after logging in and choosing the operation called *The Pisces Plant*, then click on the Groundfish Landing Report button.

• To begin click on the "Groundfish Landing Report" button.



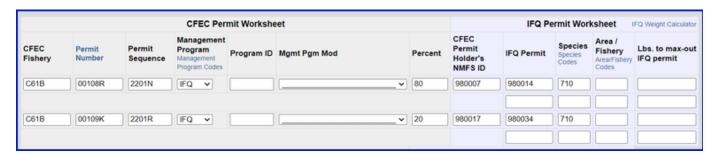
Enter the vessel and permit information

ADF&G Vessel Number	ADF&G Gear Code	Crew Size	Number of Observers			
10620	61	4	0			
Date Fishing Began	Days Fished	Date of Landing	Discard Report			

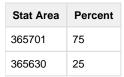


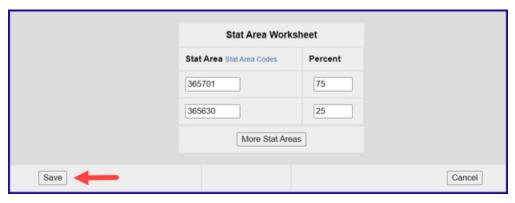
• Enter in the CFEC Permit Worksheet and IFQ Permit worksheet information as shown below:

CFEC Permits	Management Program	Percent	NMFS ID	IFQ Permit	Species
C61B 00108R 2201N	IFQ	80	980007	980014	710
C61B 00109K 2201R	IFQ	20	980017	980034	710



• Enter the stat area information in the Stat Area Worksheet.

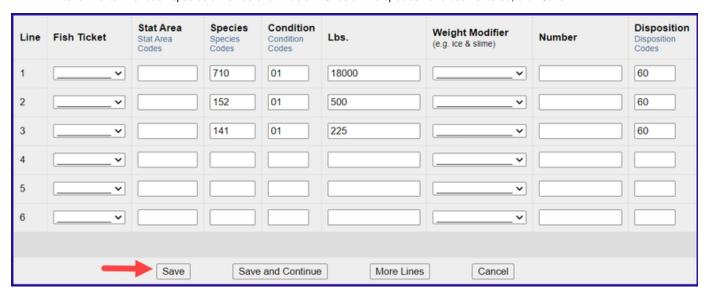




- · Click on Save to proceed
- The report will save and you will now see "Groundfish Report Display" at the top of the page, along with a Landing Report number.
- Scroll down, and click on the Add/Edit Itemized Catch button to add the catch to your landing.



• Enter a line item for each species of fish as shown below. Once all the species have been entered, click Save.



• Next, click on the Allocate Permits button.



• Submit your initial report by clicking on the Submit Initial Report button.

Line	Fish Ticket	Stat Area	Species	Condition	Landed Lbs.	Num.	Disposition	Landed Lbs. with ice/slime deduction	Sold Condition	Prod Type	Size/Grade	Sold Lbs.	\$/lb.	Total Value
	E22 263158		710 Sablefish	01 Whole	14,400 I/S		60 Sold	14,112					\$	\$
	E22 263158		152 Shortraker rf	01 Whole	400		60 Sold						\$	s
	E22 263158		141 POP	01 Whole	180		60 Sold						\$	s
	E22 263159		710 Sablefish	01 Whole	3,600 I/S		60 Sold	3,528					\$	s
	E22 263159		152 Shortraker rf	01 Whole	100		60 Sold						s	s
	E22 263159		141 POP	01 Whole	45		60 Sold						\$	s
			Add/	Edit Itemiz	ed Catch	Α	dd/Edit Grad	ding and Pricing	Submit Initia	Report	-	•		

• Generate your IFQ report by clicking on the Generate IFQ Reports button.



• Submit your IFQ report by clicking on the Submit IFQ Reports button.

Report Number	Status	Transaction Number	Fish Ticket	NMFS ID	IFQ Permit	Species	Stat Area	Area	Condition	Ice/Slime	Sold Lbs.	Retained Lbs.
1			E22 263158	980007	980014	710 Sablefish	365701	SE	01 Whole	YES	10,800	
							365630	SE	01 Whole	YES	3,600	
2			E22 263159	980017	980034	710 Sablefish	365701	SE	01 Whole	YES	2,700	
							365630	SE	01 Whole	YES	900	
Edit IFC	Edit IFQ Reports Submit IFQ Reports Check IFQ Balance											

• Submit your final report by clicking on the Submit Final Report button.

Line	Fish Ticket	Stat Area	Species	Condition	Landed Lbs.	Num.	Disposition	Landed Lbs. with ice/slime deduction	Sold Condition	Prod Type	Size/Grade	Sold Lbs.	\$/lb.	Total Value
1	E22 263158		710 Sablefish	01 Whole	14,400 I/S		60 Sold	14,112					\$	s
2	E22 263158		152 Shortraker rf	01 Whole	400		60 Sold						s	s
3	E22 263158		141 POP	01 Whole	180		60 Sold						\$	\$
4	E22 263159		710 Sablefish	01 Whole	3,600 I/S		60 Sold	3,528					s	s
5	E22 263159		152 Shortraker rf	01 Whole	100		60 Sold						s	\$
6	E22 263159		141 POP	01 Whole	45		60 Sold						s	s
			Add	Edit Itemiz	ed Catch	A	dd/Edit Gra	ding and Pricing	Submit Fir	nal Report	-			

You are almost done! You just need to print out the landing receipt (Figure 1.) and your fish tickets (Figure 2.).

Figure 1.

Report Number	Status	Transaction Number	Fish Ticket	NMFS ID	IFQ Permit	Species	Stat Area	Area	Condition	Ice/Slime	Sold Lbs.	Retained Lbs.
1	Contact NOAA Fisheries Enforcement	189010	E22 263158	980007	980014	710 Sablefish	365701	SE	01 Whole	YES	10,800	
							365630	SE	01 Whole	YES	3,600	
2	Contact NOAA Fisheries Enforcement	189010	E22 263159	980017	980034	710 Sablefish	365701	SE	01 Whole	YES	2,700	
							365630	SE	01 Whole	YES	900	
			1	View R	eceipts to	Print			C	heck IFQ B	alance	

Figure 2.

		CF	EC Permit Wo	rksheet						
Fish Ticket Click on the blue fish ticket number below to open a printable PDF.	CFEC Permit	Permit Holder	Management Program	Management Program Mod	Management Program ID	Percent				
E22 263158	C61B00108R 2201N	BLACKIE COD	IFQ			80				
E22 263159	C61B00109K 2201R	SARA SABLE	IFQ			20				
	Fish Tickets w/o Prices									

Observer Fees Detail PDF can also be downloaded.

Fish Ticket	Species	Landed Weight Sold	Round Weight Sold	IFQ Weight Sold	Landed Weight Retained	Round Weight Retained	IFQ Weight Retained	Graded and Priced Weight		
E22 263158	141 POP	180	180							
E22 263158	152 Shortraker rf	400	400							
E22 263158	710 Sablefish	14,400	14,112	14,112						
E22 263159	141 POP	45	45							
E22 263159	152 Shortraker rf	100	100							
E22 263159	710 Sablefish	3,600	3,528	3,528						
	Total:	18,725	18,365	17,640						
View Observer Fee PDF Observer Fee Details Extended Obs Fee Search										

Note: All IFQ Landing made in the Training environment will redline due to the PNOL requirements.

To download and view these instruction in a word document, click on the link below: